

The Life of Paul in 16 Lessons



Learning from the Life of Paul



From a blinding light to angry mobs to a shipwreck, the Apostle Paul' story is one that involves devotion, determination and drama.

When these sixteen lessons from the life of Paul are grouped together children are better able to grasp how God used Paul and others to expand the reach of the good news of Jesus to far away places .

The lessons are already covered on this website within the book of Acts section but are grouped together here in case you would like to cover Paul's Life as a theme.

Each of these sixteen lessons listed below include:

- A Bible lesson and teaching instructions
- Practical and enjoyable activities to help children learn
- Links to other online resources
- A slideshow to view online or download and use
- The same slideshow in .pdf if you choose to download and print
- An online video depicting the story from Paul's point of view

Click on any link below to find out more.



1: Paul (Saul) Becomes a Christian

2: The Antioch Church















3: An Angry Crowd at Lystra

4: Macedonian Vision

5: Lydia Becomes a Christian

<u>6: A Jailer Becomes a Christian</u>

7: The Noble Bereans

8: Paul Preaches in Athens-Mars Hill



9: Priscilla and Aquila



10: Paul and the Dark Powers at Ephesus



11: Eutychus Falls from a Window



12: Paul Goes to Jerusalem



13: Paul's Nephew Uncovers a Plot



14: Paul on Trial



15: Paul Survives a Shipwreck



Ideas for Teaching These Lessons:

• Expanding on the corresponding books in the Bible as Paul establishes churches. For example, when you teach about Paul in Ephesus you and the children could read some verses from the book of Ephesians.

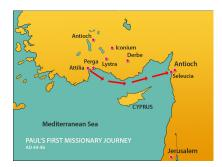


- If you are teaching a series of lessons about Paul then you might could draw an outline of him on a large poster or paper and then add descriptive words about him each time you study a new lesson (printable picture here). Alternatively, you might draw a new outline shape of him each week on a whiteboard or even with a stick in the sand (if you are outside) and guide children in adding descriptive words or events inside the outlined shape as a review.
- Display maps so children become familiar with the places Paul went.
- Provide a map to students so they can trace the journeys themselves.

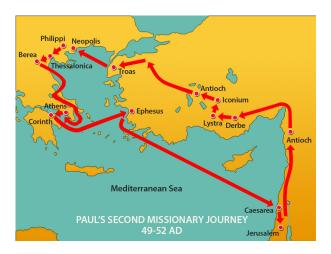
First Journey Maps







Second Journey Maps

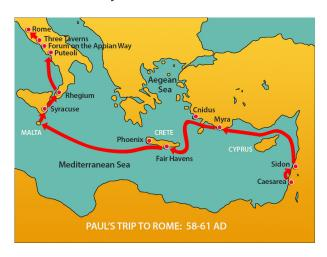


Third Journey Maps





The Trip to Rome



Link to a list of all Bible lessons on this website

Other Online Resources:

- Outline of the Missionary Journeys of Paul from the Jesus Film Project
 A Collection of Films from the Jesus Film Project (Covers all of Acts)

© Mission Bible Class 2011-2024 Copies may only be made for personal and ministry purposes. Not to be sold or profited from in any way. <u>www.missionbibleclass.org</u>

